

NFHS Soccer Dual System Mechanics

Objectives

- Identify responsibilities of dual system officials
- Perform basic mechanics in prescribed manner
- Describe general patterns of movement
- Describe major set positions used
- Identify responsibilities of Lead/Trail officials

Authority and Procedures

- 2014-15 NFHS Soccer Rules
 - ◆Dual-Officiating System, p.87

Head Referee

- Conducts pre-game conference(s) and instructions
- Make decisions on points not covered by Rules
 - Match authority on rules interpretation, equipment legality
- Who's the Head Referee?
 - Planned dual will be designated
 - ◆ Unplanned dual? Higher ranking

Referee Team Pre-game

- Inspect field/players together
- Determine lead/trail directions (left or rt.)
- Decide touchline/goal line responsibilities
- Review proper mechanics/techniques
- Emphasize eye contact; consult if needed
- Simultaneous whistle defer to head ref
- Coordination Issues
 - **♦** Substitutions
 - ◆ Injuries
 - ◆ Restarts

Making the Call I Responsibility for Restart Whistle





Trail whistles start

Kickoff(s)
Drop Ball?
Goal Kick
Throw In (Trail side)

Lead whistles start

Corner kick
Penalty kick
Free kick
Throw In (Lead side)

Subs – official responsible for restart whistles

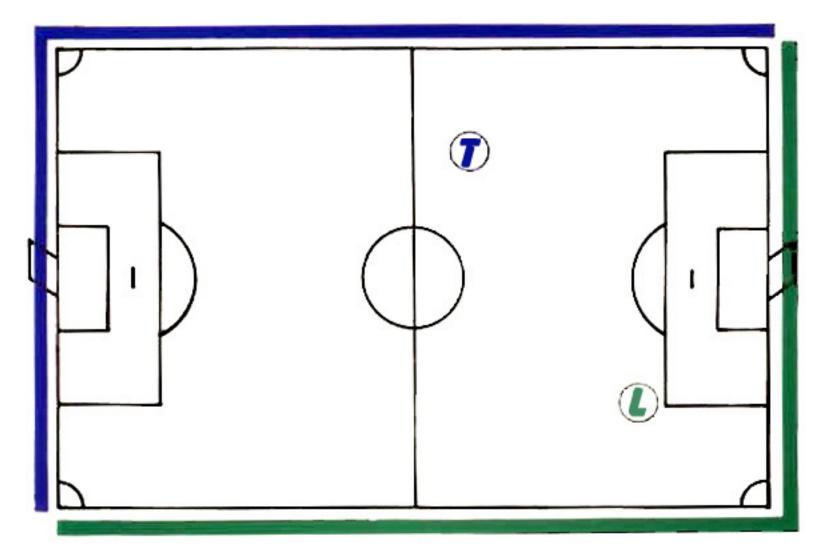
Making the Call - Eye Contact Essential





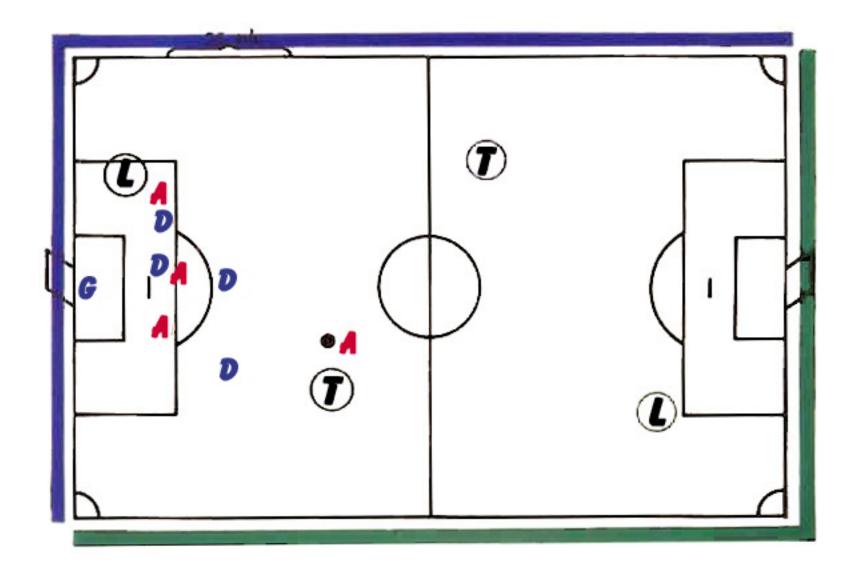
Referee who SEES the violation, whistles

Dual System of Control



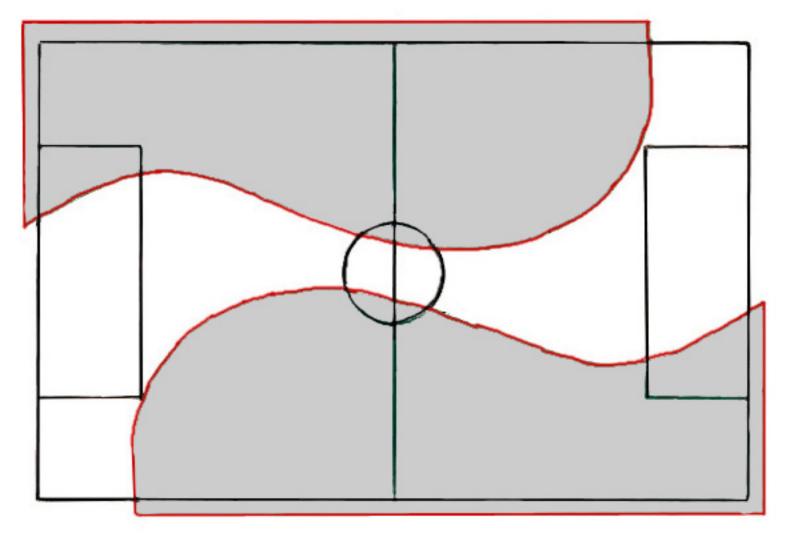
Out of bounds responsibility

Keep play in between on the 30-40 yard rope



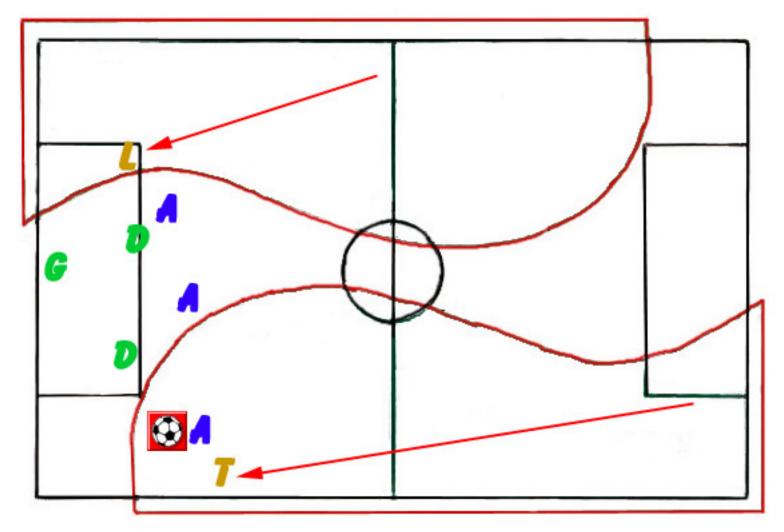
Adjust to flow – Lead Official keys on Lead Attacker

No Touchline Hugging



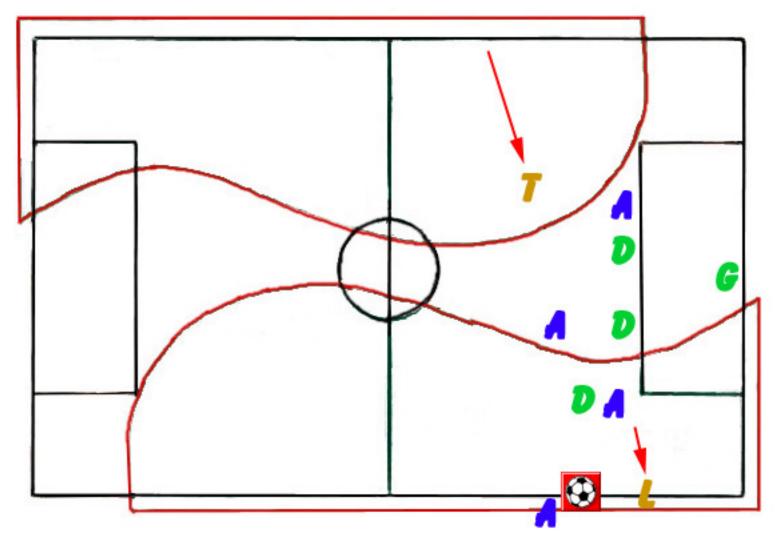
Flexible Pattern – requires high work rate to stay close enough to play and still be able to cover the offside decision

Covering "coffin corner"



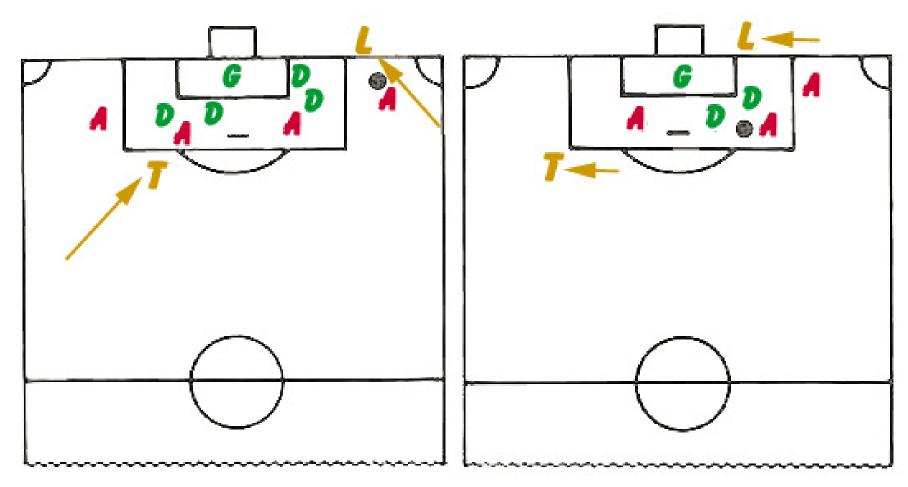
Trail must press down with play. Lead is usually screened and must split his focus to determine offside.

Running off the field may be required



Just like diagonal system? Lead referee should be closer to the goal than the thrower, in order to cover goal scored as well as offside.

Play near the goal

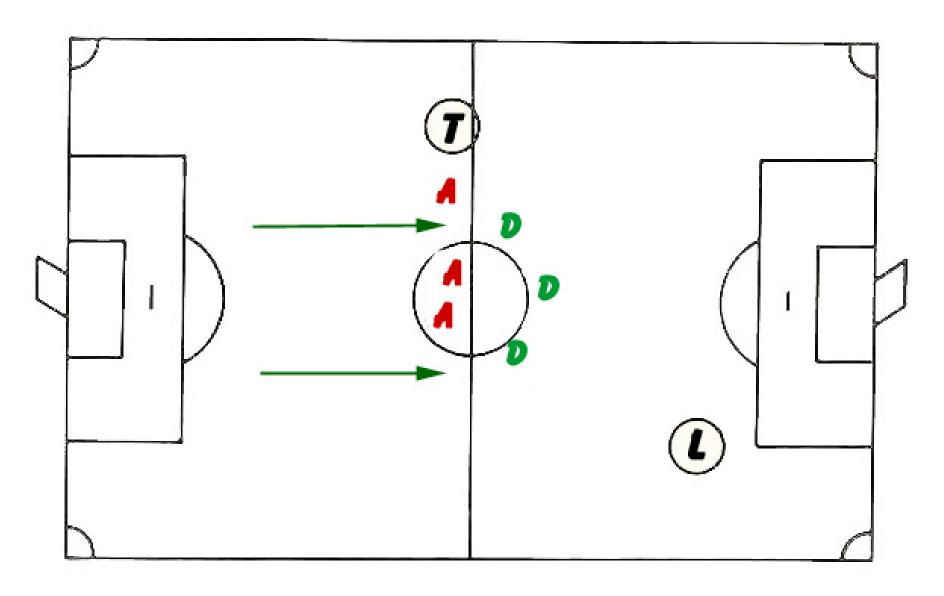


Lead referee across the goal may be necessary, but may also compromise the offside decision.

Set Positions

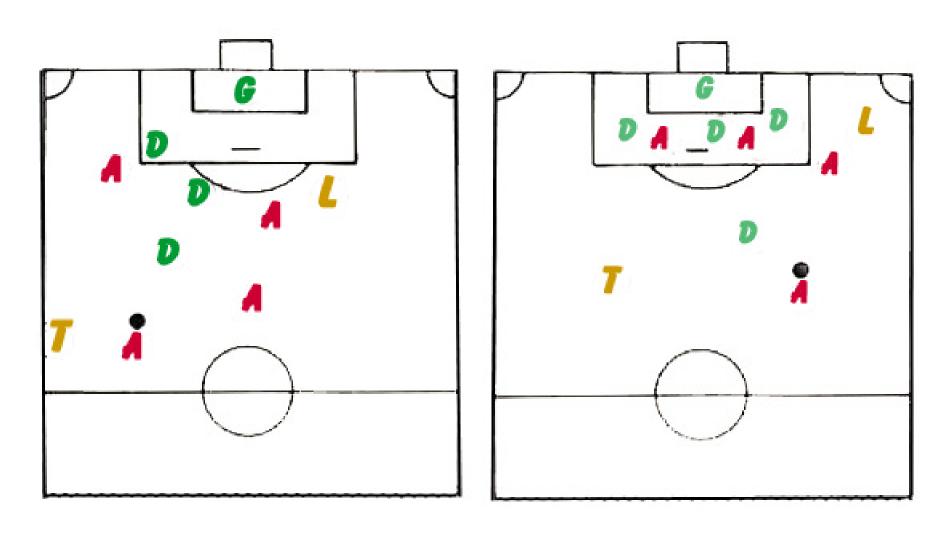
```
Start of Play
During play
Free kick
Corner kick
Goalkeeper clearances
Goal kick
Penalty kick
Throw in
Drop ball
```

Start of Play



During Play

Free Kick



Free Kick in Attacking Half

Trail referee:

Moves even with ball **Covers**:

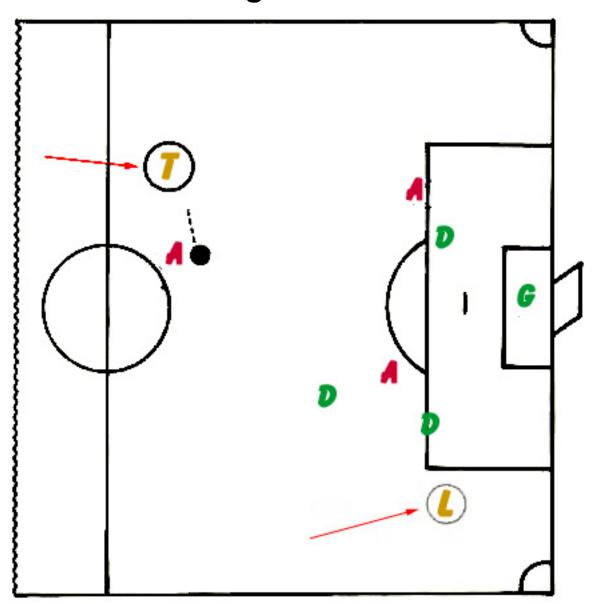
placement encroachment delays

(Restart whistle when ceremonial. Ensure Lead is in position.)

Lead referee:

Moves ahead for Play/goal coverage

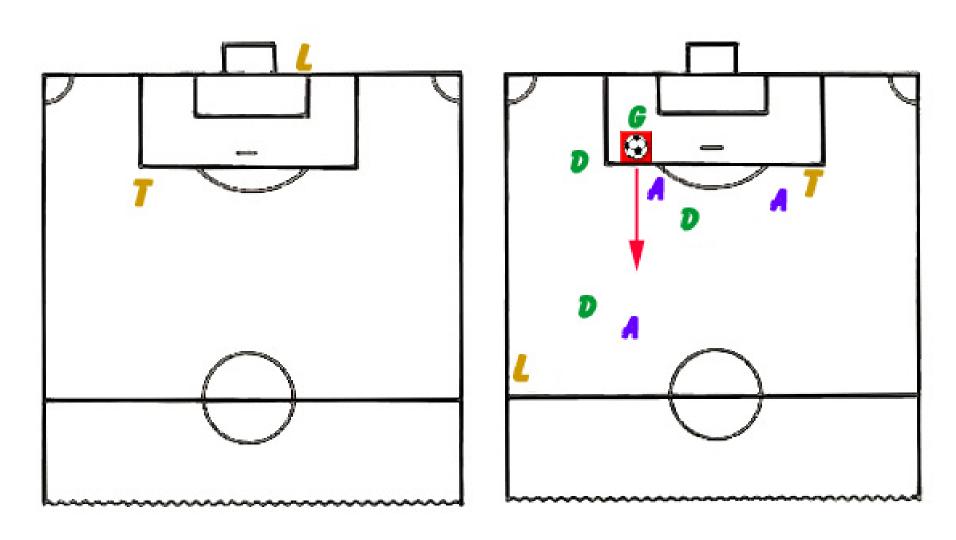
(Eye contact or repeat DKF/IFK signal to show readiness.)



A quick restart will be a positioning challenge

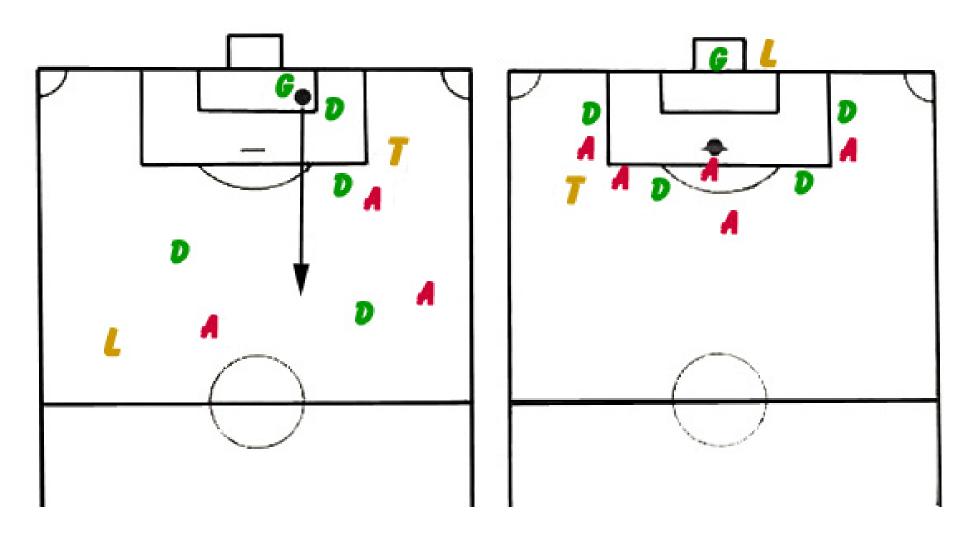
Corner Kick

Goalkeeper Clearance

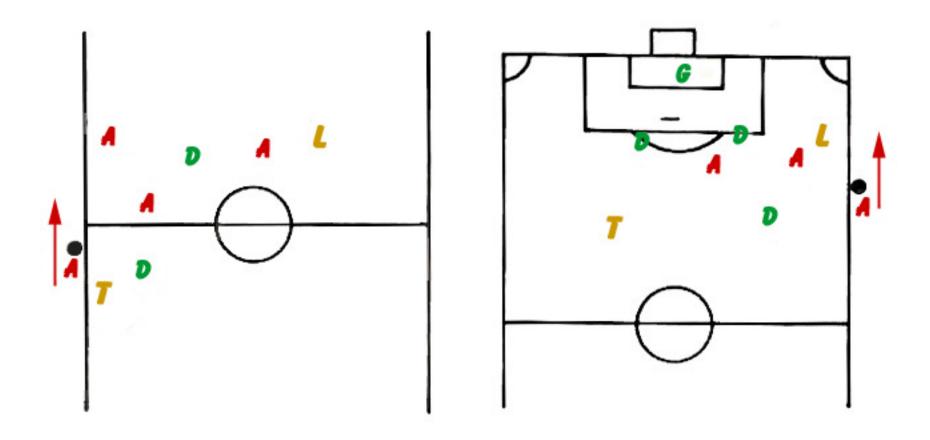


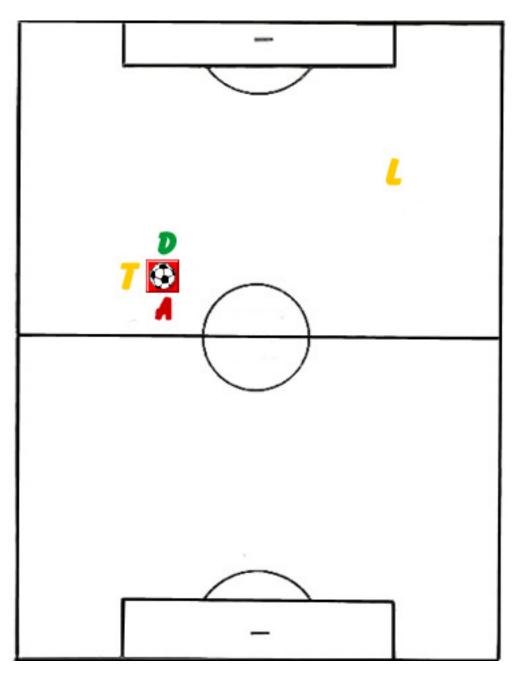
Goal Kick

Penalty kick



Throw In





Dropped Ball

Trail official controls drop ball

Lead official anticipates play

Direction of play could change quickly

Officials need to be ready to adjust quickly

(NFHS Rules seem to Indicate that there is a Restart whistle on Dropped balls??? Don't!)

Set Positions - Discussion? Questions?

Start of Play

During play

Free kick

Corner kick

Goalkeeper clearances

Goal kick

Penalty kick

Throw in

Drop ball



Remember "Dual in Dual System"

is NOT spelled "duel"

As always, teamwork is the key to success.



NFHS Soccer Dual System Mechanics